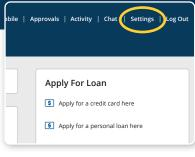


## **Account Alerts Set Up within Online Banking**



From the
Welcome Page,
click on Settings
in the top right

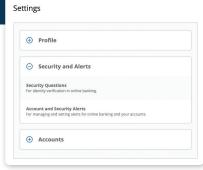
Solide | Approvals | Activation |
Apply For



The Settings
Page will
display.



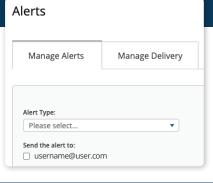
Click Security and Alerts, then Account and Security Alerts.



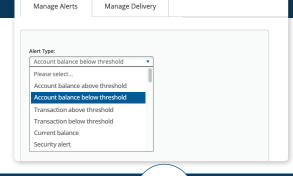
4

corner.

Click Manage Alerts.

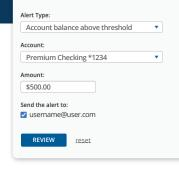


Select your preferred Alert Type from the drop-down menu, for example Account Balance Below Threshold.



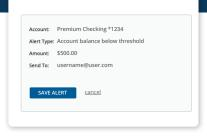
6

Select the related account, the amount for the threshold and how you would like to receive the alert. Click Review.



7

Review the information and if correct, click Save Alert.



Review Alert

8

That's it!
Your Alert
has been
successfully
created.

